



# **KNOWLEDGE ORGANISER**



#### **Overview**

#### Time we learn to:

-Telling Time to the Hour -Telling Time to the Half Hour

-O' Clock and Half Past -Ouarter Past/ Ouarter To

-Telling Time to 5 Minutes -Writing Time

-Hours and Days -Finding/Comparing Durations

One hour is 60 minutes. There are 24 hours in a day.

One minute is 60 seconds. There are 60 minutes in an hour.

This learning is important because it helps us to structure our lives, plan ahead, and make sure that we do not run late!

## O'Clock, Half and Quarter

The short hand tells the hour. The long hand tells the minutes past or to the hour.



12 o'clock

4 o'clock

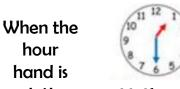
1 o'clock



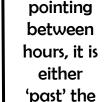
2 o'clock



3 o'clock







'to' the

later

hour.

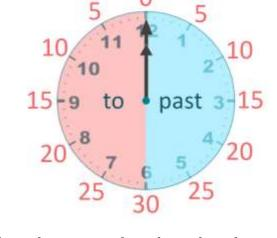
earlier hour or

**Ouarter to** 

Quarter past

### **Telling Time to 5 Minutes**





-There are 60 minutes in an hour.

-As the minute hand moves around, there are 5 minutes between each number on the clock.

-When the minute hand reaches the 1, it is '5 past', when it reaches the 2, '10 past' etc.

-We say 'past' until 30 minutes (half past). After this, the it is closer 'to' the next hour, and so we say e.g. 20 to...'

#### **Durations of Time**

- -Duration is the time which something lasts.
- -E.g. The duration of a star jump might be 1 second, whilst the duration of a movie might be 2 hours.
- -We can compare durations using the terms longer and shorter.
- E.g. The duration of the movie is longer than the duration of the star jump.
- -To know the duration of something, we need to know its 'start' time and its 'finish' time.
- -Events may take place in the morning, afternoon, or evening.



**Finish** 



The duration is 15 minutes.

## 8 o'clock



5 o'clock



9 o'clock



6 o'clock

10 o'clock



7 o'clock

11 o'clock

# **Key Vocabulary**

Clock Hand Hour O' Clock Half Past **Quarter Past** Clockwise Time Minute **Quarter To** Shorter Longer